



## The update procedure through OTA – Allview V2 Viper X+ / Android 5.1 / 01.03.2016



The software update advantages are:

- ✓ software stability improvement;
- ✓ translations improvement;
- $\checkmark$  fixing some minor bugs.


ATTENTION! The phone must be fully charged when initializing the procedure. ATTENTION! Please do not stop under any circumstance the update operation. The software update is an operation which is realised on own responsibility by following the steps below.





To update the software version of the *Allview V2 Viper X*+ smartphone it is necessary to follow the next steps:

- 1. Turn on the phone and connect it to a wireless network.
- 2. Open the "System updates" app from the apps menu:







3. For search software version use button "Check new version"

				09:21
System Update				1
	tem U	tem Update	tem Update	tem Update

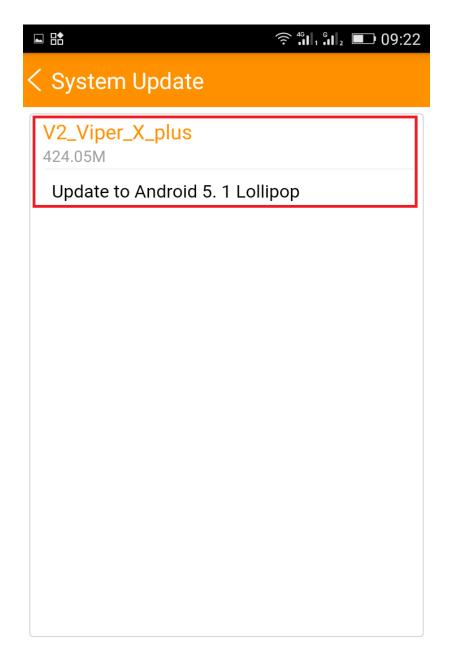
Last update time:	09:21		
Model:	V2_Viper_X_plus		
System version:	5.0.16		
Release date:	18-11-2015		

Check new version





4. The "System Update" app has detected a new software version (V2\_Viper\_X\_plus\_0205\_V6208). Tick the option: Download:

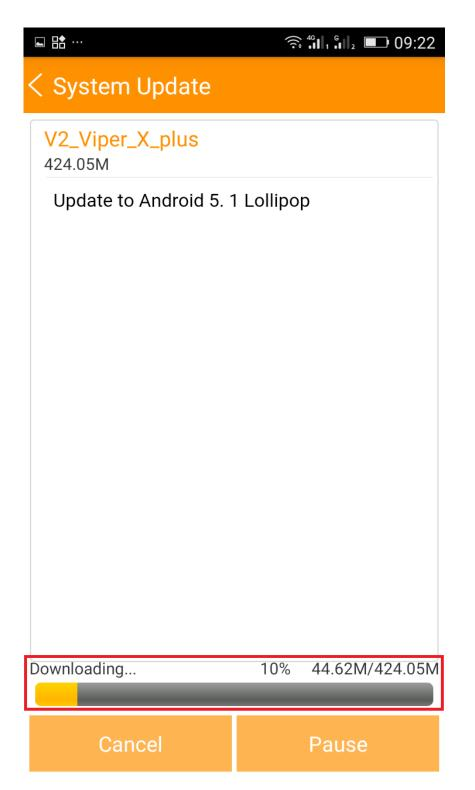


Download





5. Please wait for the full software download in the phone's internal storage/micro SD card.








6. After full software download, select "Upgrade":

<b>■ :::</b> ···	■ # ···
< System Update	< System Update
V2_Viper_X_plus 424.05M	V2_Viper_X_plus 424.05M
Update to Android 5. 1 Lollipop	Update to Android 5. 1 Lollipop
	Backup tips
Complete 100% 424.05M/424.05M	System will restart to upgrade, and this will not affect user data. You are suggested to backup user data to be safer.
Stop Upgrade	Upgrade Backup





7. The phone will reboot and the update procedure will start automatically .



8. After finishing the update process, the phone will reboot itself.

Android is upgrading	
J	
Optimizing app 78 of 132.	

9. On the phone's screen this message will be displayed: "Android is upgrading".

The update file downloaded in the internal storage/microSD card will be deleted automatically after the termination of the update process.