



The update procedure through OTA – Allview V1 Viper i / Android 4.4.2 / 11.05.2016



The software update advantages are:

 \checkmark fixing some minor bugs.

ATTENTION! The phone must be fully charged when initializing the procedure.

ATTENTION! Please do not stop under any circumstance the update operation. The software update is an operation which is realised on own responsibility by following the steps below.

ATTENTION! The update procedure is applied if you installed the last Android 4.4 KitKat sw update for this phone model. You can check the software version like this: go to Settings -> About phone -> Version number (SW Version): V1_Viper_I_0202_V8682





To update the software version of the *Allview V1 Viper i* smartphone it is necessary to follow the next steps:

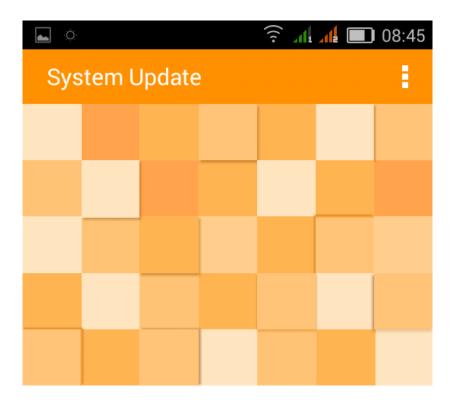
- 1. Turn on the phone and connect it to a wireless network.
- 2. Open the "System updates" app from the apps menu:







3. For search software version use button "Check new version"



08:41
V1_Viper_I
GN4.4.10
17-02-2016

Check new version





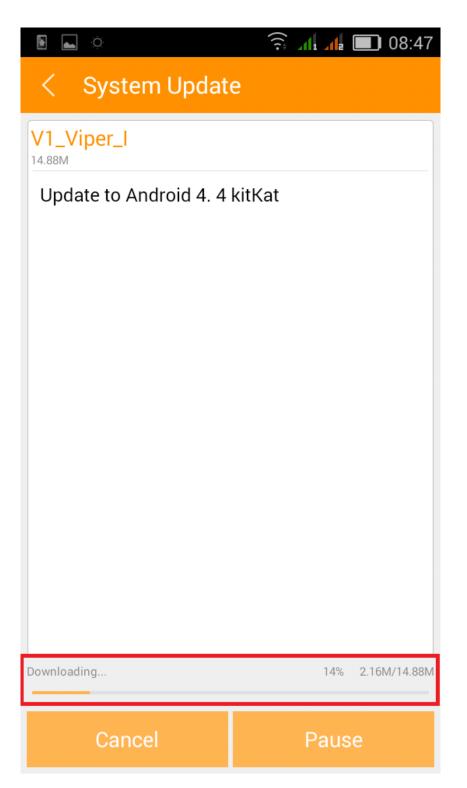
4. The *"System Update"* app has detected a new software version (*V1_Viper_I_0202_V8693*). Tick the option: **Download:**

i iii iii iii iii iii iii iii iii iii
< System Update
V1_Viper_I 14.88M
Update to Android 4. 4 kitKat
Download





5. Please wait for the full software download in the phone's internal storage / micro SD card.







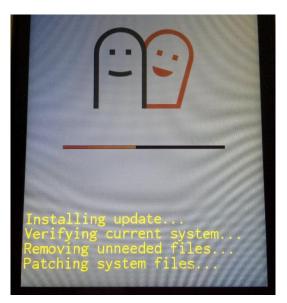
6. After full software download, select "Upgrade":

De cộ:			
< System Updat	e	< System Upda	
V1_Viper_I		V1_Viper_I	
Update to Android 4. 4 kitKat		Update to Android 4.	4 kitKat
		Backup tips	
Complete	100% 14.88M/14.88M	System will restart will not affect user suggested to back safer.	
Stop	Upgrade	Upgrade	Backup

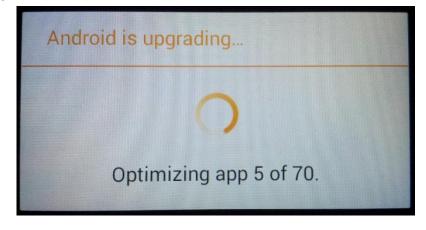




7. The phone will reboot and the update procedure will start automatically .



8. After finishing the update process, the phone will reboot itself.



9. On the phone's screen this message will be displayed: "Android is upgrading".

The update file downloaded in the internal storage / microSD card will be deleted automatically after the termination of the update process.